

Item no. 20016 ..

PAX Wasserkuppe L - ST

The standard emergency backpack for the emergency services with three side pockets but without front pocket. It is sui- table as a 2-backpack system and can optionally be ordered with a transparent pocket set and / or the center panel.

9 or os	P TEC		PAN
		Can be si customised with vi additional inner	aterial on five ides for good sibility
Extra-long compartment on for a neck brace, for example	the front e	pouches	
Includes separate documer on the front	nt compartment		
Wide elasticated loops and in the corpus	transparent pockets		
PAX inner pouches also ava positioned individually	ilable and can be	РАХ С	entre panels and PAX
Replaceable shoulder strap	s	Inner	pouches optionally ble in various variants.
		www.pax-	bags.com



Item no. 20626....

PAX Centre panel for Infusion / Intubation

Here, the equipment for intubation is housed and protected in the centre panel. Once opened, everything is well-organised and visible right in front of you.

The central partition module "Infusion / Intubation" holds the accessory for intu- bation neatly arranged at your disposal on a quite large area. Since the intubation is not often used, the accessory is safely stored and is quickly and good accessible in case of need.



PAX Centre panels

Our centre panels for the Wasserkuppe backpacks are also available in these variants:



Example: PAX Central panal module Item no. 202200310

Example: PCI - Conversion kit Central partition ampoule kit Item no. 144670310



Item no. 14467

≝ 48x34x7 **№** 1.60

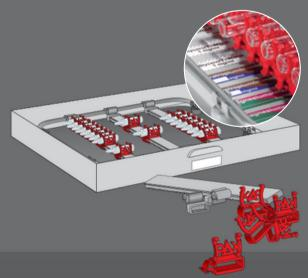
PCI - Conversion kit Central partition ampoule kit

Alternative partition for Wasserkuppe backpacks: the middle partition can be used for the ampoule rails or the PCI-System along with accessories. Syringes, catheters, aerosols and vials, which can all fit in the see-through pouches. The ampoule rails and the PCI system are not included in the scope of delivery.

> Flexible and space-saving arrangement of different ampoule sizes

PAX PCI

PAX-Ampoule clip – The tiny clip miracle! Each clip can individual be positioned onto the ampoule clip rail and also be removed individually. The clip is tightly fixed into its posi- tion which makes removing an ampoule simple, quick and safe. By using one double clip, ampoules of different sizes can be fixed to the ampoule clip rail easily and efficiently. Depending on the distance between both clip-couples, am- poules with a content of 1 - 2ml, 5ml, 10ml and 20ml as well as prick ampoules with a diameter of up to 22mm can be stored. The clips can be arranged directly next to each other in a space-saving manner completely independent of ampoule size. The ampoule clip rail is then positioned on the rail frame as required.





PAX Inner pouch sets

The professionel backpacks are provided with some very easy to clean inner pouches. Theses welded inner pouches have no open surfaces where dirt or other con- taminated stuff can hide. Compatible with all desinfactants, see our website for more details: www.pax-bags.com

Item no.Inner pouch set - weldedSMLFTKT						
13036	PAX Inner pouch set 1 - welded		2x		2x	
13037	PAX Inner pouch set 2 - welded	2x	2x	1x		
13374	PAX Inner pouch set 3 - welded	2x	4x	1x	2x	
13038	PAX Inner pouch Set Kind Emergency -			4x		1>
13039	welded PAX Inner pouch Set tactical -		4x	2x	2x	
	welded					



X- CEN -TEK GmbH & Co. KG • Westerburger Weg 30 • D-26203 Wardenburg +49 (0)44 07 - 7 14 76 - 0 • info@pax-bags.de

Errors or changes due to technical reasons in the interest of improvement





Item no. 20042

Rapid Response Team Backpack Small

Developed for MANV scenarios, our big PAX Rapid Response Team Backpack Large offers variable partitions in the new design with inside pockets that can be fastened and space for documents. It can be combined well with the small PAX Rapid Response Team Backpack to make various configurations possible. The inside of the cover provides you with space for documentation, small items and pens. There you find slot compartments and straps. The pen holders are desig- ned for ballpoint pens and permanent markers. You can keep triage tags of different sizes in two slot compartments.





Item no. 20040

PAX Feldberg AED

The Feldberg AED is the logical extension of our Feldberg SAN backpack. We have expanded this PAX classic with a front pocket for your AED. All standard devices fit into the front pocket. You fasten them securely by means of a variable strap with a push-in buckle. This leaves plenty of space for accessories.



00

www.pax-bags.com

material on five

Special sides for good






Item-No 133530310


PAX Ampoule holder P5/11 M Clip-In

This ampoule holder fits to the backpack system P5/11 and is fixed by magnets to its position. It corresponds to two seethrough modules "ML" within the module system of the P5/11 and is stored upright in the backpack. The quantity of the am- poules that can be stored varies between 40 and 90 pieces depending on the equipment.



PAX PCI

PAX-Ampoule clip - The tiny clip miracle! Each clip can individual be positioned onto the ampoule clip rail and also be removed individually. The clip is tightly fixed into its posi- tion which makes removing an ampoule simple, quick and safe. By using one double clip, ampoules of different sizes can be fixed to the ampoule clip rail easily and efficiently. Depending on the distance between both clip-couples, am- poules with a content of 1 - 2ml, 5ml, 10ml and 20ml as well as prick ampoules with a diameter of up to 22mm can be stored. The clips can be arranged directly next to each other in a space-saving manner completely independent of ampoule size. The ampoule clip rail is then positioned on the rail frame as required.



sizes

www.pax-bags.com

exchangeal and customisable





Item-No 202080407

PAX Intubation Bag S

Roll-up pocket for intubation accessories, endotracheal tubes etc.

📑 16x31x4 🗖 0,28



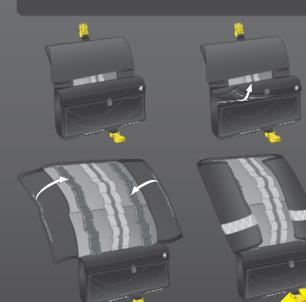
PAN

Particularly space-saving and quickly ready for use

A The inside of the bag must be well-organised.

The wings are folded to the inside prior to roll the bag. Thus it is secured that the material cannot slip out of the bag.

The rear side of the closed bag has been fitted with velcro. So the bag can be easily fixed to the backpack.



All necessary utensiles for an intubation can be stored space-savingly and safely in the intubation bag S.

The loop arrangement and tube bag can either store the accessory of the standard intubation equipment besides necessary fixation material, etc. or as alternative it can store CPAP masks incl. accessory.

The intubation bag S is suitable for all backpacks to be stored in the corpus. For example the backpack Bravo L possibly offers space in a front bag together with an infusion bag M.

The rolled bag offers a safe storage and a clean working base, if opened.

Furhermore the can be closed again in a quick manner.



[©] PAX-Organizing System

In order to find out which inner pouch or which module e.g. intubation XL or ampoule holder XL fit into one of our emergency backpacks or into one of the emergency bags of the "**PRO** Professional line", we added a **POS** POS symbol (PAX-Organizing System) to these modules or inner pouches.





Item no. 118171908

PAX Rescue-BOA

PAX Rescue-BOA for the professional

application!

Quick evacuation of the patient by means of the PAX Rescue-BOA tested according to DIN EN 1865-1. Delivery is carried out in a practical protection bag. In case of emergency the incorporated fleece blanket can be used for conservation of body heat.

Intended purpose PAX Rescue-BOA

The PAX Rescue-BOA is used in order to evacuate a patient / person from an environment that makes a purposeful work impossible or when time pressure demands it. Moreover it serves to optimally immobilise the cervical and thoracic spine during and by proper use under the present circumstances. The application is restricted to the prehospital care and to the first phase of clinical care. Open wounds, fractures and injuries have to be treated according to the current rules of the specialty societies prior to the application. This product is about a medical product which is only to be used by briefed and regularly product trained skilled-personnel. The type of application follows the current, generally recognized medical directives and recommendations of the corresponding spe- cialty societies. Furthermore the incorporated fleece blanket can be used as emergency warmth blanket.

315 cm (Länge) / (length)

Maße (verpackt in Tasche):

0,90 kg

Dimensions (packed in bag):

40 cm x 27 cm x 7 cm







- Made of durable material with an easy-to-clean, antibacterial cover
- With two handles at the ends for effective removal manoeuvres

Highly visible yellow colour



Item no. 12920

PAX Immobilization-Hand loop

In additon to the PAX Rescue-BOA (but also applicable with other rescue devices) the PAX Immobilization-hand loops are available. Especially with comatose patients it is necessary to postion the arms tight to the body. In order to avoid arms han- ging down in an uncontrolled way these can be easily fixed with the PAX Immobilization-hand loop.

PAN

Guarantees a constant positioning of the arms

In additon to the PAX Rescue-BOA

Made of TPU webbing, particularly easy to clean thanks to smooth surface







When locked the PAX Immobilization-hand loop consists of three single loops. Using the loop with the yellow buckle, the PAX Immobilization-Hand loop can be fixed to the patient's trousers or belt.

When the loop is fixed the hand loops are positioned below the waistband. Now the hands can be fixed to the hand loops. To do that the loops can be wide opened by means of the belt loops and can be tightened up after positioning of the hand (wrists) in order to avoid the hands slipping out.

In that way the arms can be positioned quickly and safely one after another and the evacuation of the patient can be continued. The belt loops can be easily loosened when the loops are not needed anymore. It is also possible to open the loops.





FT

Item no. 155155210

PAX Vacuum Mattress -Mummy-Mat - Handles

This version of the PAX Vacuum Mattress - Mummy-Mat -Handles is identical in construction with the version `handle bar' but has loop-in handles for transport. With the PAX Vacuum Mattress - Mummy-Mat - Handles we orientated oursel- ves on the body shape and shaped it as an oversized "V". The "V" oversize enables a better securing of the patient due to the larger span from the pelvis. It can be modelled around the patient beyond the sides, the patient is secured with the help of the colour-coded fixation straps or fixed in place. For clea- ning and hygienic reprocessing, the strap and carrying loop eyelets are are completely closed-pored. To avoid pressure points on the patient, the buckles of the PAX Fixation straps are placed on the outer sides of the mattress. An individually usable belt extension as well as the matching transport bag are already included in the scope of delivery.

97×202 4,70

¹× 15x90x95 ²× 23x90x62



Individual labelling possible









Item no. 273130003

PAX Vacuum Pump - Foot

Even with the foot, our PAX Vacuum Products are quickly rea- dy for use. With the help of the PAX Vacuum Pump -Foot, they can be attached to the patient in the twinkling of an eye.

📑 10x51,7x5,9 🗖 1,13

03





Item no. 274270000

PAX Vacuum Valve with Adapter for

Fingertip

Consisting of valve for PAX vacuum products with glued-in PVC tube for attaching a fingertip. Supplied without safety loop and fingertip.

0,03



Air out - without any effort

PAX Vacuum Pumps are made of high-quality and robust ma- terials. Through the good sliding properties of the piston in the aluminium cylinder and the short stroke distance the PAX Va- cuum Pumps enable a fast and effective suction of your PAX Vacuum Products. The PAX Vacuum Pump is available in two versions.

PAX Vacuum Pump - Hand: For the use of the small and easy to store vacuum pump.

PAX Vacuum Pump - Foot: This pump is equipped with an ad- ditional foot bar made of robust stainless steel. This enables effective suction with only one hand.